
Field Sanitation Team Certification Course (FSTCC)



NOISE HAZARDS AND NOISE MANAGEMENT


Enabling Learning Objectives


- > Define the two types of noise
- Recognize the effects of noise on the individual and on the mission
- Identify the preventive medicine measures(PMM) necessary to protect personnel from exposure to noise
- Identify the individual preventive medicine measures(IPMM) necessary to protect personnel from exposure to noise
- Identify the noise management measures necessary to protect personnel from exposure to noise

Noise




Impulse/Impact Noise





- > Impulse Noise
 - > Small arms fire
 - > Cannon fire

Steady Noise



- > Steady Noise
 - > Field generators
 - > Personnel carriers
 - > Vehicles
 - > Aircraft

Effects of Noise

Immediate Reactions





- > Immediate Reactions
 - > Ringing in ears
 - > Temporary hearing loss
 - > Pain

Long Term Reactions







- > Long Term Reactions
 - > Permanent hearing loss
 - > No known treatment

Effects of Noise on the Unit Mission



- > Inability to hear important sounds
- > Soldiers/units can be caught by surprise

Preventive Medicine Measures - PIMM

- > Protective devices are available to all soldiers
- Vehicle/aircraft crewmembers wear protective helmets
- > Train wearing hearing protectors
- > Leadership awareness of effects of noise
 - > Man LP/OP's with unexposed soldiers
 - > Use NVG's or alarms to increase security

Other Hearing Devices

Aero Combat Arms Earplug

- ■Insert YELLOW plugs for weapons fire in dismounted mode.
- Insert OLIVE DRAB plugs for steady state noise in and around aircraft, noisy vehicles and watercraft. etc.
- ■Keep filter holes free of earwax and other debris.
- Check proper insertion for slight tension by gently tugging on plugs.
- Ensure that plugs are cleaned with soap and water and dry when returned to case.
- http://botachtactical.com/aerocomarear.html

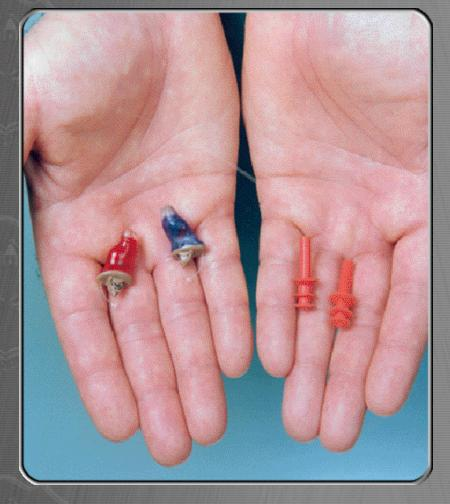




Individual Preventive Medicine Measures- IPIMM







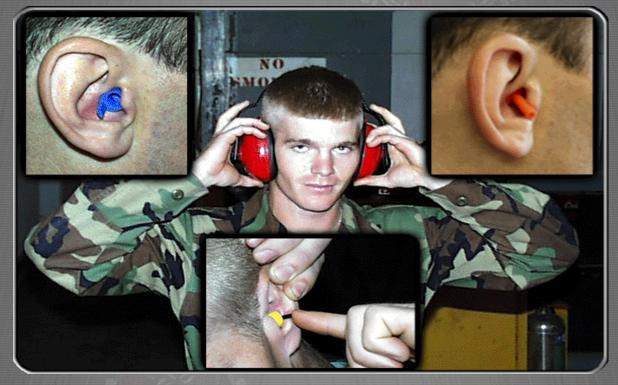
After 20 Years of Service...
Only One Regret
SGM Kevin M. Skelly
NCO Journal, Fall 95





- > Wear hearing protection
- > Do not remove inserts from helmets
- > Avoid exposure to noise
- > Keep hearing protectors clean

Hearing Protectors



- > Must create a good seal
- > Will work loose, must be re-seated
- > Will not inhibit conversation
- > Reduce noise levels by 15 35 dB

Demonstration



PROPER WEAR OF HEARING PROTECTORS

Demonstration (cont.)

- Remember the only effective hearing protector is the one that is worn
- Hearing damage becomes progressively worse with each exposure
- > YOU must be able to convince fellow soldiers of the importance of wearing hearing protection

Noise Management



CAUTION

- > Leader awareness
- > Medical support
- > Train soldiers to avoid noise
- > Control noise sources

FIELD SANITATION TEAM CERTIFICATION COURSE SUMARY